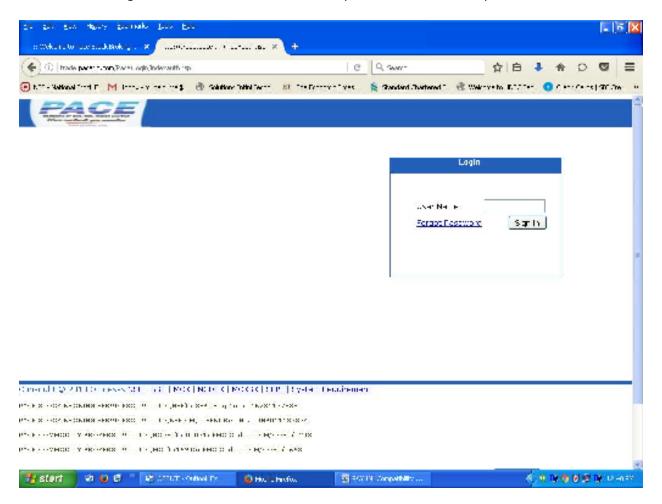
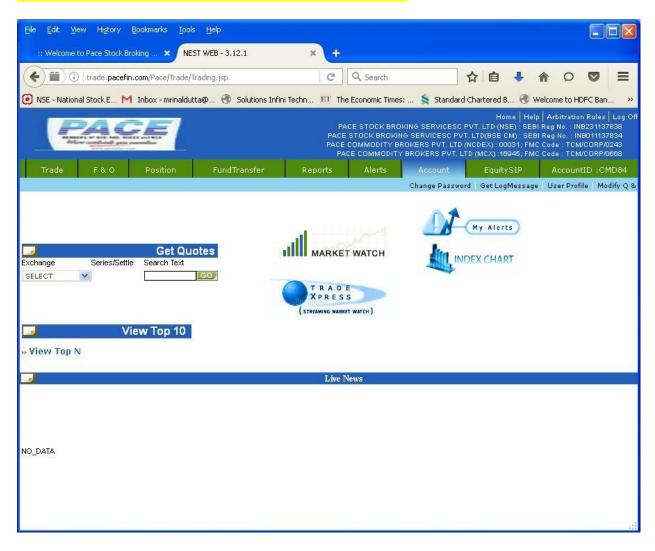
## **PAYIN (only in website trade login) AUTO UPDATION OF FUND IN NEST TERMINAL AND TRADE LOGIN**

Open the Web URL https://trade.pacefin.com

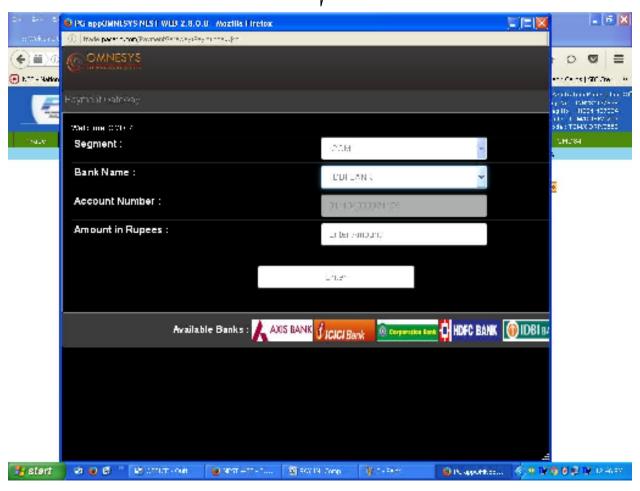
If website trade login is not allowed ask for userid and password from RMS Dept.



## Main screen after after Login the id



## Click on FUND TRANSFER PAY IN



- 1. PAYIN PAGE WILL GET OPEN
- 2. SELECT SEGMENT
- 3. MENTIONED REQUIRED AMOUNT AND ENTER
- 4. CLIENT WILL BR REDIRECTED TO BANK LOGIN PAGE TRANSFER AS REQUIRED
- 5. PROCESS THE AMOUNT FROM BANK
- 6. INSTANT UPDATION OF FUND IN TRADE LOGIN PAGE AND NEST SOFTWARE
- 7. SEND SCREEN SHOT OF REFERENCE NUMBER for updation in client ledger TO sachin@pacefin.in AND coordination@pacefin.in